



### Safety Valve and Safety Units DATA SHEET ZL-715、ZL-715B、ZL-4020、ZL4021、ZL-4022



ZL-715



ZL-715B



ZL-4020



ZI4021



ZL-4022



### Description

The safety valve is used in the HVAC system to prevent high pressure in the system.

The safety units are designed for closed heating system with automatic air valve, safety valve and pressure gauge. The safety units have an additional threaded output to connect the expansion tank.

The safety units provide the following functions: protection against high pressure in the system, air and gas exhaust, pressure indication.

# **Technical Specifications**

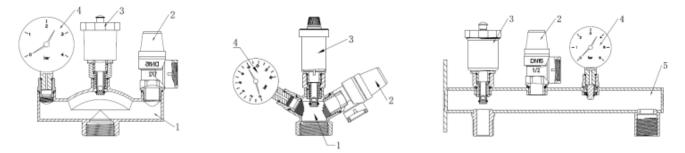
#### Performance

- Applicable medium: cold water, hot water
- Maximum pressure for air valve: 10bar
- Maximum pressure for safety valve: 3bar
- Maximum working temperature: 110°C

#### **Materials**

| Valve Body             | Brass   |  |  |
|------------------------|---------|--|--|
| Expansion tank support | A3      |  |  |
| Spring                 | Steel   |  |  |
| Handwheel              | Plastic |  |  |
| Seals                  | EPDM    |  |  |

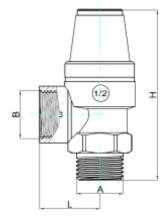
## **Characteristic Components**

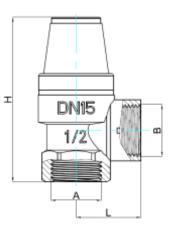


| No. | Components             | Descriptions   |
|-----|------------------------|--|
| 1   | Valve body             | Body surface natural color and sandblasted                                   |
| 2   | Safety valve           | Protect against high pressure in the system                                  |
| 3   | Automatic air valve    | With non-return component, automatic exhaust the air and gas from the system |
| 4   | Pressure gage          | Indicate the system pressure in real time                                    |
| 5   | Expansion tank support | Surface sandblasted and color zinc plated                                    |



# Dimensions





| Code      | Α    | В    | L    | Н  |
|-----------|------|------|------|----|
| ZI7151212 | 1/2" | 1/2" | 26.5 | 75 |
| ZI7151234 | 1/2" | 3/4" | 29   | 77 |

| Code       | A    | В    | L    | Н    |
|------------|------|------|------|------|
| ZL715B1212 | 1/2" | 1/2" | 26.5 | 67   |
| ZL715B1234 | 1/2" | 3/4" | 28   | 68.5 |

